AVOIDANCE OF MULTIPLE OVIPOSITION IN METEORUS PULCHRICORNIS (HYMENOPTERA: BRACONIDAE)

Nguyen Ngoc Bao Chau

Ho Chi Minh City Open University Email: nnbchau@gmail.com

(Received: 13/10/2014; Revised: 28/10/2014; Accepted: 03/02/2015)

ABSTRACT

Meteorus pulchricornis is a solitary endoparasitic koinobiont of free-living lepidopteran larvae. To test the avoidance of multiple oviposition, 20 individuals of 2nd instar larvae of Spodoptera litura were put together with a young or old female wasp for 24 hours for oviposition. We examined the distribution pattern of eggs deposited in twenty hosts after 24 hours oviposition in order to test the presence of host discrimination by female wasps to avoid multiple oviposition to the larvae of S. litura. The standardized Morisita index of dispersion (Ip) for the number of eggs in a host larva was almost always below zero, and the 95% confidence intervals of the means were significantly lower than zero for both 1–2-day-old (F = 2.10, df = 5, 14; P = 0.07) and 10-day-old females (F = 2.07; df = 4, 9; P = 0.10), indicating that multiple oviposition tends to be avoided, although it is not completely.

1. Introduction

In solitary endoparasitoids, superparasitism causes the elimination of excessive larvae and wastes offspring, especially in selfsuperparasitism (Volk and Mackauer, 1990). Superparasitism can be advantageous when eggs from later ovipositions have a chance to outcompete older individuals (van Dijken and Waage, 1987; Bai and Mackauer, 1990; van Alphen and Visser, 1990; van Alphen et al., 1992: Chau and Maeto. 2008). but unparasitized hosts always provide the highest chance of offspring development and are preferred for oviposition (van Alphen and Therefore, most Visser. 1990). solitary parasitoids have abilities for host discrimination to distinguish unparasitized from parasitized hosts, reducing the frequency of wasted eggs, the time spent searching, and the mortality risk of offspring (van Lenteren, 1976, 1981).

To differentiate unparasitized hosts from parasitized ones, insect parasitoids use various

mechanisms, including chemical (Vinson & Guillot, 1972; Hubbard et al., 1987; McBrien & Mackauer, 1991; Ueno & Tanaka, 1996) and physical markers (Takasu and Hirose, 1988). For examples, cornicle secretion of the pea aphid, Acyrthosiphon pisum (Homoptera: Aphididae), stimulated oviposition behavior of endoparasitoid **Aphidius** the ervi (Hymenoptera: Braconidae) (Battaglia et al., 1993). A hymenopteran parasitoid Pteromalus cerealellae (Pteromalidae), responds to the host-specific chemical cues released from Callosobruchus maculates (Coleoptera: Bruchidae) for host location (Mbata et al., 2004). Also, plants can produce chemicals to mediate the habitat location in parasitic wasps. Indeed, oviposition by Pieris brassicae (Lepidoptera: Pieridae) on host plants induces a change in chemical component on the surface of leaves, arresting the egg parasitoid Trichogramma brassicae (Hymenoptera: Trichogrammatidae) (Fatouros et al., 2004). A study in the tachinid fly Exorista japonica has showed that the length, diameter, and velocity

of dummy hosts affect the ovipositional behavior (Yamawaki and Kainoh, 2005). The combination of visual and chemical cues was important in the dipteran parasitoid Apocephalus paraponerae (Phoridae), where visual cues help to recognize the body size of ants and species-specific cuticular hydrocarbons for oviposition (Morehead and Feener, 2000). In addition, host discrimination is affected by the time interval between ovipositions (Chow and Mackauer, 1986; Ueno, 1999; Islam and Copland, 2000; Outremen et al., 2001) or by a wasp's previous experience with ovipositions to unparasitized hosts (van Lentere n and Bakker, 1975; van Lenteren, 1981; Klomp et al., 1980; van Alphen and Visser, 1990). Recent studies have indicated that individual-specific chemical marks play an essential role in distinguishing self-parasitized hosts from conspecific parasitized hosts (Hubbard et al., 1987; Volk and Mackauer, 1990; van Dijken et al., 1992; Visser, 1993). Despite that considerable effort has been spent to understand the bionomics and biology of *M. pulchricornis* as a potential biocontrol agent against lepidopteran pests (Askari et al., 1977; Fuester et al., 1993; Nguyen et al., 2005; Liu and Li, 2006; Suzuki and Tanaka, 2006, 2007; Chau and Maeto, 2008; Heping et al., 2008; Shirai and Maeto, in press), the abilities and mechanisms of host discrimination have not been investigated for this species. Therefore, the purpose of this study was to test the ability for self-host discrimination of M. pulchricornis from study the distribution pattern of eggs deposited in host larvae.

2. Materials and Methods

2.1. Parasitoid

A uniparental strain of *Meteorus pulchricornis* that originated from Shikoku, Japan, was maintained on *Spodoptera litura* (Noctuidae) in the laboratory at 25°C and a 16L: 8D light regimen. Wasps were fed with cotton saturated in a 20% honey solution. Newly emerged 1–2-day-old and 10-day-old female wasps lacking oviposition experience were used for experiment.

2.2. Host

Spodoptera litura was reared with an artificial diet (Nihon-Nosan-Kogyo, Insecta LFS) at 25°C and a 16L: 8D photoperiod. Second-instar larvae (5–6 days old after hatching) were provided for oviposition in the experiment.

2.3. Experiment: Self-host discrimination in M. pulchricornis

In the first trial, 20 unparasitized hosts were introduced with an inexperienced female in a transparent plastic container (BD Biosciences, NH 52; 52 mm in diameter, 10 mm in height) with pieces of artificial diet (Insecta LFS) and left for 24 h at 25°C and 16L:8D light regimen. Then, the female and hosts were separated. All 20 hosts were dissected under a binocular microscope to count the number of eggs in each host. The female was fed with cotton saturated in a 20% honey solution for the next 24 h, after which a subsequent trial commenced with another 20 unparasitized hosts. In total, each 1–2-day-old female was tested during six trials and each 10-day-old female was tested during five trials. Fifteen 1-2-day-old females and ten 10day-old females were tested

The experiments were carried out at Laboratory of Insect Biodiversity and Ecosystem Science, Kobe, Japan.

2.4. Data analysis

For each trial with every female, the standardized Morisita index of dispersion (Ip) was calculated (Smith-Gill, 1975; Krebs, 1999). Ip ranges from -1.0 to 1.0; random patterns give an Ip of zero, positive values result from clumped patterns, and uniform patterns produce negative values. The 95% confidence interval of the random distribution ranges from -0.5 to 0.5 (Smith-Gill, 1975). The mean number of eggs per host and *Ip* were compared between trials using a one-way ANOVA with a random factor (wasp individuals) followed by the estimation of 95% confidence intervals for the means, and Tukev's honestly significant differences (HSD) test for multiple comparisons.

Software. Statistical analyses were performed with SPSS Ver. 12 (SPSS Inc., Chicago, IL).

3. Results

Superparasitism was observed with at least one host in all cases (140), and up to five eggs were deposited in a single host. The mean number of eggs per host was significantly different between trials for both 1–2-day-old females (F = 17.92, df = 5, 14; P<0.001) and 10-day-old females (F = 6.11; df = 4, 9; P = 0.001), with the mean number of eggs increasing to approximately 1.0 by the third trial (**Fig. 1**). The standardized Morisita index of dispersion (*Ip*) was generally negative and

Figure 1. Mean number of eggs per host in sequential trials with 1–2-day-old (A) or 10day-old (B) females. Error bars indicate 95% confidence intervals. Different letters indicate significantly different means according to a Tukey's honestly significant differences (HSD) test of multiple comparisons (P<0.05). fell below -0.5 (95% confidence limit of random patterns according to Smith-Gill, 1975) in 25% (21/84; 1-2-day-old females) and 22% (11/50; 10-day-old females) of the cases, indicating a weak but distinct tendency toward a uniform distribution of eggs (Fig. 2). Besides, Fig. 3 shows three examples of egg distributions that differ from a random pattern (A) to a uniform pattern (C) when the mean number of eggs per host is 1.0 for 1–2-day-old females. The index of dispersion (Ip) was not significantly different between trials, both for 1-2-day-old females (F = 2.10, df = 5, 14; P = 0.07) and 10-day-old females (F = 2.07; df = 4, 9; P = 0.10), with the 95% confidence limits of the means always falling below zero (Fig. 4).

Figure 2. Relationship between the standardized Morisita index of dispersion (Ip) and the mean number of eggs per host in 1–2-day-old (A) and 10-day-old (B) females. Ip values between -0.5 and 0.5 fall within the 95% confidence limit of a random distribution pattern (Smith-Gill, 1975).

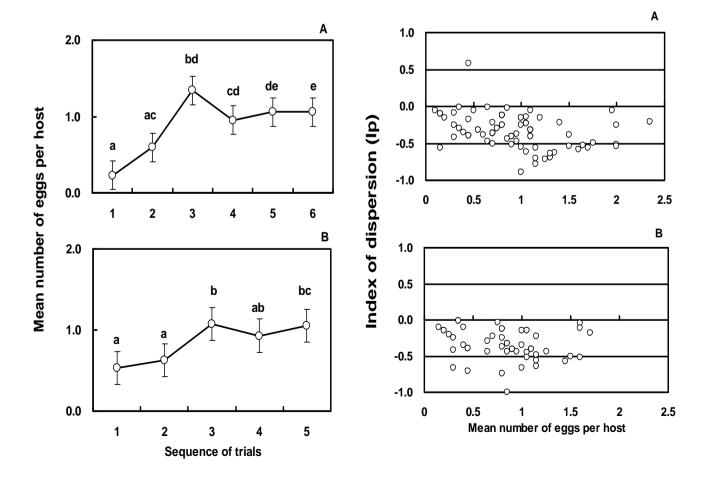


Figure 3. Three examples of egg distributions from a random pattern (A) to a uniform pattern (C) when the mean number of eggs per host is 1.0 for 1–2-day-old females.

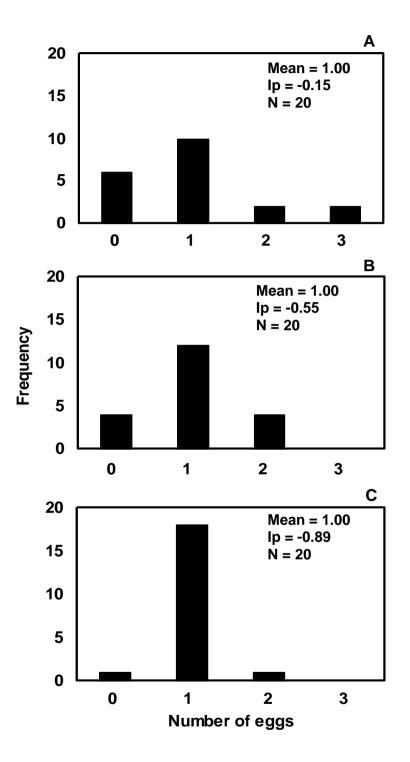
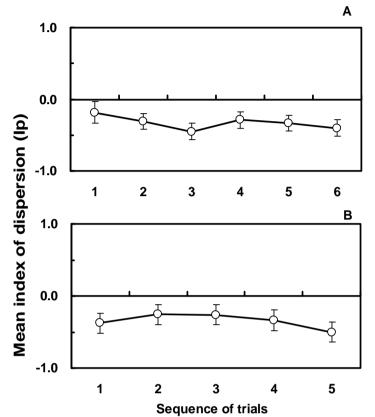


Figure 4. Mean of the standardized Morisita index of dispersion (*Ip*) in sequential trials with 1–2-day-old (A) or 10-day-old (B) females. Error bars indicate 95% confidence intervals.



4. Discussion

As is expected for solitary parasitoids, multiple oviposition can be avoided, although not completely in *M. pulchricornis* because the egg distribution tended to be uniform in the experiment

Many studies of host discrimination have shown that inexperienced females often cannot distinguish between parasitized and unparasitized hosts (van Lenteren, 1981: Potting et al., 1997; Santolamazza-Carbone et al., 2004). Other factors such as host density and egg load also affect the intensity of host discrimination (Miura et al., 1994; Outreman et al., 2001; Mohammad et al., 2005), and superparasitism can be adaptive when unparasitized hosts are comparatively rare (Bakker et al., 1985; Visser et al., 1992; Hubbard et al., 1999).

Results show that the index of dispersion (*Ip*) for egg distribution did not change in

sequent trials for either young or old females, ruling out the possibility that aging and oviposition experience play an essential role in host discrimination for this species, although exceptionally highly clumped an egg distribution was caused by an inexperienced female (this occurred during the first trial of a 1-2-day-old female). Also, relative host density would not have an obvious effect on host discrimination because the distribution pattern of eggs did not change as the number of deposited eggs increased (i.e., the decline of relative host density to eggs).

We found that both naive and experienced female *M. pulchricornis* have the ability of self-host discrimination, but superparasitism was observed even when the number of eggs deposited was small. This may occur because the mechanism for host discrimination does not persist for long periods in this species.

REFERENCES

- Askari, A., J. W. Mertins and H. C. Coppel, (1977). Development biology and immature stages of *Meteorus pulchricornis* in the laboratory. *Annals of the Entomological Society of America*, 70, 655-659.
- Bai, B. and M. Mackauer, (1990). Host discrimination by the aphid parasitoid Aphelinus asychis (Hymenoptera: Aphelinidae): when superparasitism is not adaptive. Canadian Entomologist, 122, 363-372.
- Battaglia, D., F. Pennacchio, G. Marincola and A. Tranfaglia, (1993). Cornicle secretion of *Acyrthosiphon pisum* (Homoptera: Aphididae) as a contact kairomone for the parasitoid *Aphidius ervi* (Hymenoptera: Braconidae). *European Journal of Entomology*, 90, 423-428.
- Chau, N.N.B. and K. Maeto (2008). Intraspecific larval competition in *Meteorus pulchricornis* (Hymenoptera: Braconidae), a solitary endoparasitoid of lepidopteran larvae. *Applied Entomology and Zoology*, 43, 159-165.
- Chow, F. J. and M. Mackauer (1986). Host discrimination and larval competition in aphid *Ephedrus californicus*. *Entomologia Experimetalis et Applicata*, *4*, 243-254.
- Fatouros, N. E., G. Bukovinszkine'Kiss, L. A. Kalkers, R. S. Gamborena, M. Dicke and M. Hilker (2004). Oviposition-induced plant cues: do they arrest *Trichogramma* wasps during host location? *Entomologia Experimentalis et Applicata*,115, 207-215.
- Fuester, R. W., P. B. Taylor, H. Peng and K. Swan (1993). Laboratory biology of a uniparental strain of *Meteorus pulchricornis* (Hymenoptera: Braconidae), an exotic larval parasitoid of the gypsy moth (Lepidoptera: Lymantriidae). *Annals of the Entomological Society of America*, 86, 298-304.
- Heping, W., M. Ling and B. Li (2008). Effects of feeding frequency and sugar concentrations on lifetime reproductive success of *Meteorus pulchricornis* (Hymenoptera: Braconidae). *Biological Control*,45, 353-359.
- Hubbard, S. F., I. F. Harvey and J. P. Fletcher (1999). Avoidance of superparasitism: a matter of learning? *Animal Behavior*, 57, 1193-1197.
- Hubbard, S. F., G. Marris, A. Reynolds and G. W. Rowe (1987), Adaptive patterns in the avoidance of superparasitism by solitary parasitic wasps. *Journal of Animal Ecology*, 56, 387-401.
- Islam, K. S. and M. J. W. Copland (2000). Influence of egg load and oviposition time interval on the host discrimination and offspring survival of *Anagyrus pseudococci* (Hymenoptera: Encyrtidae), a solitary endoparasitoid of citrus mealybug, *Planococcus citri* (Hemiptera: Pseudococcidae). *Bulletin of Entomological Research*, 90, 69-75.
- Klomp, H., B. J. Teerink and M. W. Chun (1980). Discrimination between parasitized and unparasitized hosts in the egg parasite *Trichogramma embryophagum* (Hymenoptera: Trichogrammatidae): a matter of learning and forgetting. *Netherlands Journal of Zoology*, 30, 254-277.

- Krebs, C. J. (1999). *Ecological Methodology*. 2nd edn. A. Wesley Longman, New York, NY, USA.
- Lawrence, P. O.(1988). Intraspecific competition among first instars of the parasitic wasp *Biosteres longicaudatus. Oecologia*, 74, 607-611.
- Mbata, G. N., S. Shu, T. W. Phillips and S. B. Ramaswamy (2004). Semiochemical cues used by *Pteromalus cerealellae* (Hymenoptera: Pteromalidae) to locate its host, *Callosobruchus maculates* (Coleoptera: Bruchidae). *Annals of Entomological Society of America*, 97, 353-360.
- McBrien, H and M. Mackauer (1990). Heterospecific larval competition and host discrimination in two species of aphid parasitoids: *Aphidius ervi* and *Aphidius smithi*. *Entomologia Experimetalis et Applicata*, 56, 145-153.
- Miura, K., S. Matsuda and M. Kobayashi (1994). Discrimination between parasitized and unparasitized hosts in an egg parasitoid, *Trichogramma chilonis* Ishii (Hymenoptera: Trichogrammatidae). *Applied Entomology and Zoology*, 29, 317-322.
- Mohammad, J.A., P. W. De Jong and J. C. Van Lenteren (2005). Intra-and interspecific host discrimination in arrhenotokous and thelytokous *Eretmocerus* spp. *Biological Control, 33*, 74-80.
- Morehead, S. and D. H. Jr. Feener (2000). Visual and chemical cues used in host location and acceptance by a Dipteran parasitoid. *Journal of Insect Behavior*, *13*, 613-617.
- Nguyen, D. H., M. Nakai, J. Takatsuka, S. Okuno, T. Ishii and Y. Kunimi (2005). Interaction between a nucleopolyhedrovirus and the braconid parasitoid *Meteorus pulchricornis* (Hymenoptera: Braconidae) in the larvae of *Spodoptera litura* (Lepidoptera: Noctuidae). *Applied Entomology and Zoology*, 40, 325-334.
- Outreman, Y., A. Le Ralec, E. Wajnberg and J. S. Pierre (2001). Can imperfect host discrimination explain partial patch exploitation in parasitoids? *Ecological Entomology*, 26, 271-280.
- Potting, R. P. J., H. M. Snellen and L. E. M. Vet (1997). Fitness consequences of superparasitism and mechanism of host discrimination in the stemborer parasitoid *Cotesia flavipes*. *Entomologia Experimetalis et Applicata*, 82, 341-348.
- Santolamazza-Carbone S., A. Rodriguez-Illamola and A.C. Rivera (2004). Host finding and host discrimination ability in *Anaphes nitens* Girault, an egg parasitoid of the *Eucalyptus* snoutbeetle *Gonipterus scutellatus* Gyllenhal. *Biological Control*, 29, 24-33.
- Smith-Gill, S. J. (1975). Cytophysiological basis of disruptive pigmentary patterns in the leopard frog *Rana pipiens*. II. Wild type and mutant cell-specific patterns. *Journal of Morphology*, 146, 35-54.
- Suzuki, M. and T. Tanaka (2006). Virus-like particles in venom of *Meteorus pulchricornis* induce host hemocyte apoptosis. *Journal of Insect Physiology*, 52, 602-613.
- Suzuki, M. and T. Tanaka (2007). Development of *Meteorus pulchricornis* and regulation of its noctuid host, *Pseudaletia separate*. *Journal of Insect Physiology*, 53, 1072-1078.

- Suzuki, M., K. Miura and T. Tanaka (2008). The virus-like particles of a braconid endoparasitoid wasp, *Meteorus pulchricornis* inhibit hemocyte spreading in its noctuid host, *Pseudaletia* separate. Journal of Insect Physiology, 54, 1015-1022.
- Takasu, K and Y. Hirose (1988). Host discrimination in the parasitoid *Ooencyrtus nezarae*: the role of the egg stalk as an external marker. *Entomologia Experimetalis et Applicata*, 47, 45-48.
- Ueno, T. (1999). Host-feeding and acceptance by a parasitic wasp (Hymenoptera: Ichneumonidae) as influenced by egg load and experience in a patch. *Evolutionary Ecology*, 13, 33-44.
- Ueno, T. and T. Tanaka (1996). Self-host discrimination by a parasitic wasp: the role of short-term memory. *Animal Behavior*, *52*, 875-883.
- Van Alphen, J. J. M. and H. W. Nell (1982). Superparasitism and host discrimination by Asobara tabida Nees (Braconidae: Alysiinae), larval parasitoid of Drosophilidae. Netherlands Journal of Zoology, 32, 232-260.
- Van Alphen, J. J. M and M. E. Visser (1990). Superparasitism as an adaptive strategy for insect parasitoid. *Annual Reiew of Entomology*, 35, 59-79.
- Van Dijken, M. J., P. Van Straturn and J. J. M. Van Alphen (1992). Recognition of individualspecific marked parasitized hosts by the solitary parasitoid *Epidinocarsis lopezi*. *Behavioral Ecology and Sociobiology*, 30, 77–82.
- Van Alphen, J. J. M, M. E.Visser and H. W. Nell (1992). Adaptive superparasitism and patch time allocation in solitary parasitoids: searching in groups versus sequential patch visits. *Functional Ecology*, 6, 528-535.
- Van Dijken, M. J. and J. K. Waage (1987). Self and conspecific superparasitism by the egg parasitoid *Trichogramma evanescens*. *Entomologia Experimetalis et Applicata*, 43, 183-192.
- Van Lenteren, J. C. (1976). The development of host discrimination and the prevention of superparasitsm in the parasite *Pseudeucoila bochei* Weld (Hymenoptera: Cynipidae). *Netherlands Journal of Zoology*, 26, 1-83.
- Van Lenteren, J. C. (1981). Host discrimination by parasitoids. In Semiochemicals: Their Role in Pest Control (ed. by Nordlund DA, Jones RL & Lewis WJ). Wiley and Sons, New York, NY, USA, pp. 153-179.
- Visser, M. E. (1993). Adaptative self- and conspecific superparasitism in the solitary parasitoid *Leptopilina heterotoma* (Hymenoptera: Eucoilidae). *Behavioral Ecolog*, *4*, 22-28.
- Volk, W. and M. Mackauer (1990). Age-specific pattern of host discrimination by the aphid parasitoid *Ephedrus californicus* Baker (Hymenoptera: Aphidiidae). *Canadian Entomologist*, 122, 349-361.
- Yamawaki, Y. and Y. Kainoh (2005). Visual recognition of the host in the parasitoid fly *Exorista japonica*. *Zoological Science*, 22, 563-570.